MARCH 2024

Daily literacy-building activities to share with your child.





(631) 979-1600 https://hauppaugelibrary.org

FRIDAY

WRITING

Using masking tape, write

your child's name in large

letters on the floor. Trace

or by pushing a toy car.

each letter by walking on it

SATURDAY **PLAYING**

Go for a walk outside, see if

you can spot the following:

A Squirrel; A Car; A Tree;

An Airplane



SUNDAY

TALKING

something they're interested

Play show and tell to build

speaking confidence.

in and talks about it.

Everyone chooses



doing.



SINGING

Sing about what you are

This is the way we eat our food,

eat our food, eat our food. This is

the way we put on our shoes, etc.

11 COUNTING

MONDAY





As you read, point out a

picture and talk about it.

That's a tree. Trees have

branches and leaves, Birds

sometimes build nests in them.

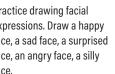
WEDNESDAY



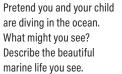


THURSD

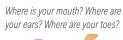
Practice drawing facial expressions. Draw a happy face, a sad face, a surprised face, an angry face, a silly face.







PLAYING



TALKING

Point to and name body parts.



SINGING 10

Gather some household items to use as instruments. Have a fun parade marching around the house singing and making music.



12 READING

TUESDAY

COUNTING

Have your child help you

measure and count cups

and spoonfuls.

prepare a recipe by helping

Show your child a selection of books. Ask which they'd like to read first, second, etc.



13 WRITING

Invite your child to help you write an email or text message to a relative. Show how you pick out the letters on the keyboard.

Line up chairs and pretend to drive a city bus. Take turns driving and being the passenger. Call out the stops!

21 TALKING

14 PLAYING

Use a block to pretend to talk on the phone. Hand the block to your child and say, "They want to talk to you."

15 TALKING

Sing or say and act out "Here is the Beehive."

16 SINGING

(Words are on the back.



17 COUNTING

Use masking tape to measure yourself and your child on a wall. Compare the sizes. Who is taller? Who is shorter?

18 READING

Share what you are reading with your child. Read aloud a portion of a magazine, book, or newspaper that you are reading.

WRITING

Write a shopping list together. Take it to the store and check off the items as they are selected.

Pretend to be birds. Flap your wings and whistle and tweet. Talk

20 PLAYING

about your favorite birds.

Spring is here! Talk about what to expect in Springtime like warmer weather, rain and mud, flowers and trees

beginning to blossom.

Sing and dance "The Hokey Pokey."

22 SINGING

(Words and actions are on the back. (*)

23 COUNTING

Place several objects on a table. Talk about which Is largest, which is heaviest, which is smallest.

24 READING

Make labels for common items in your home.

WRITING

Draw and decorate the alphabet together.

25 WRITING

Create a writing box together. Include paper and crayons. Decorate the outside and leave it within easy reach of your child.

26 PLAYING

Make a tent with sheets and furniture. Pretend you are camping. What do you see? What do you hear?

27 TALKING

Have your child "interview" family members or friends with fun questions. This encourages them to ask questions and listen actively.

28 SINGING

Play or sing your favorite song together. Sing it fast, sing it slow. Sing it loud, sing it in a whisper.

29 COUNTING

Collect a variety of rocks and pebbles. Write numbers on each. Help your child put them in order.

30 READING

Help your child notice words throughout the day. Point out street signs, words on food cartons, billboards, and more.

Playing to learn new words.

Play is one of the best ways for children to learn language and literacy skills. Play helps children feel a sense of accomplishment and self-confidence. This motivates them to try new experiences and not to give up when something seems difficult. Also, it's fun!

FIVE LITTLE FROGGIES

Five little froggies sat on a shore. (Crouch like a frog)

One went for a swim, then there were four. (Pretend to leap and swim off)

Four little froggies (Crouch like a frog)

Looked out to sea.
(Put your hand at brow and look out to sea)

One went swimming, and then there were three. (Pretend to leap and swim off)

Three little froggies said, "What can we do?"

One jumped in the water, then there were two. (Pretend to leap and swim off)

Two little froggies sat in the sun. (Crouch like a froq)

One swam off, and then there was one. (Pretend to leap and swim off)

One little froggie said "This is no fun!"

He dived in the water, and then there were none!

HERE IS THE BEEHIVE

Here is the beehive. (Make a fist)
Where are the bees?
Hiding inside where nobody sees.
Watch them come creeping out of the hive,
One, two, three, four, five (Release one finger at a time from the fist/hive)
BUZZ-ZZZ (Wigale fingers)

THE HOKEY POKEY

You put your right foot in

You take your right foot out.

You put your right foot in

And you shake it all about.

You do the hokey pokey

And you turn yourself around.

That's what it's all about.

REPEAT WITH "LEFT FOOT," "RIGHT HAND," "LEFT HAND,"
AND "WHOLF SFLF"!

Books to Read this Month

Check out these books at the library. If they are not available, ask the librarian for a recommendation.

FOR READERS AGES 0-3

Baby Up, Baby Down: A First Book of Opposites

by Abrams Appleseed

Inside Outside

by Lizi Boyd

FOR READERS AGES 3+

Night Owl Night

by Susan Edwards Richmond

River of Mariposas

by Mirelle Ortega

